

LEITWOLF

A STEP AHEAD







CLEAN MOTION MORE WITH LESS

CLEAN MOTION is PRINOTH's cutting-edge philosophy, which is not only synonymous with low energy consumption and sustainable environmental protection but also cremore with less.

ENGINE TECHNOLOGY STAGE IV/TIER 4 FINAL

The six-cylinder diesel engine has an output of 390 kW/530 hp and generates a torque of 2,460 Nm. It is the world's first production vehicle in its class to meet the new "Stage ates vehicles boasting efficiency, excellent IV/Tier 4 final" exhaust emission standard and performance, and a long service life. Achieve offers an impressive reduction in nitrogen oxide emissions.

UNATTAINABLE STANDARDS TILLING TECHNOLOGY

The POWER tiller ensures deep, fine-grained tilling results and offers an exceptional trailing configuration thanks to a unique rear mounting frame. Extra torque and power guarantee unprecedented slope quality and long-lasting

COMFORTABLE DRIVER'S CAB **ERGONOMIC AND COMFORTABLE**

The LEITWOLF driver's cab offers a comfortable workplace with a central seating position and superb all-round visibility. The standardized PRINOTH instrumentation with a multifunctional joystick and digital 8.4 inch color display make it more comfortable and easier to control than ever before.

AREA COVERAGE AND **CLIMBING ABILITY**

With a track width of 4.5 m, the LEITWOLF is 294 mm wider than comparable vehicles and, thanks to the large-track working surpivot point ensures neutral driving behavior. face, has the best climbing ability. With the LEITWOLF you can prepare larger areas mirrors, the LEITWOLF maintains its lateral in a shorter period of time, saving time as stability and offers various possibilities for well as fuel.

4.5 T WINCH PULLING FORCE AND **OPTIMAL VEHICLE HANDLING**

The AUTOMATIC winch is ideally suited to the vehicle, as the central position of the winch Even with lateral stresses above the side the preparation of steep slopes and difficult terrain.

15_0058_Leitwolf_Katalog_RZ_FIN7.indd 2-3 05.12.17 14:05





CLEAN MOTION

MORE WITH LESS

CLEAN MOTION by PRINOTH is a pioneering philosophy, which is not only synonymous with low energy consumption and sustainable environmental protection but also creates vehicles boasting efficiency and excellent performance. Using natural resources sustainably is one of PRINOTH's primary concerns when developing products.

RESPONSIBILITY

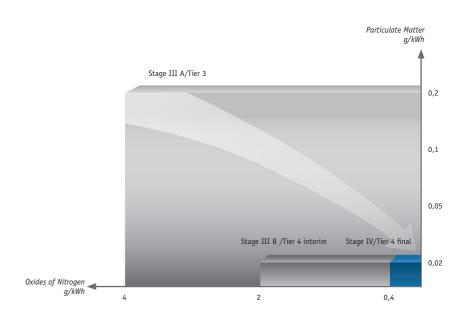
PRINOTH cares about clean slope preparation. We make sure to keep exhaust emissions low and use resources sensibly, as well as ensuring high economic efficiency and a long service life. After all, our snow groomers are used day in, day out wherever outstanding technology needs to be combined with a high degree of environmental responsibility.

ENVIRONMENTAL COMPATIBILITY

The LEITWOLF takes the outstanding properties of its previous model and refines them, ensuring an even better performance that goes far beyond simply preparing the technical conditions of the slope. It offers powerful drive and a tremendous climbing ability combined with maximum grooming performance, exceptional handling, low operating costs, and top results in terms of environmental compatibility.


MAXIMUM GROOMING PERFORMANCE

With a track width of 4.5 m, the LEITWOLF is 294 mm wider than comparable vehicles and, thanks to the large-track working surface, has the best climbing ability. With the LEITWOLF you can prepare larger areas in a shorter period of time, saving time as well as fuel.



15_0058_Leitwolf_Katalog_RZ_FIN7.indd 4-5





POWER TILLER

PERFECT SLOPE QUALITY

Steep slopes, tricky transverse crossings, and deep troughs – None of these are a problem for the LEITWOLF. With its POWER tiller and the highest track width in its class, the LEITWOLF guarantees perfect slope quality, no matter the snow conditions. Your customers will notice and you will be rewarded by a high visitor frequency on your slopes.

NUMBER 1 IN SLOPE GROOMING

The POWER tiller ensures deep, fine-grained tilling results and offers an exceptional trailing configuration thanks to a unique rear mounting frame. Extra torque and power guarantee unprecedented slope quality and long-lasting grooming results.

A DAZZLING LOOK

The POWER tiller produces a perfect slope that lasts much longer than ever before. With its specially arranged teeth, the tiller can prepare perfect snow packs, facilitating snow infeed in the tiller housing and ensuring an even layer of snow.

THE PRINOTH POWER TILLER

- » Unique slope quality thanks to an innovative tiller shaft
- » Durable preparation result thanks to ideal conditioning of the snow layer
- » Robust tiller teeth counter premature wear and tear
- » Perfect slope surface and snow throughput thanks to the anti-adhesive coating
- » Reduced maintenance thanks to simplified design

LOW-MAINTENANCE AND EFFICIENT

Its optimized design means that the POWER tiller needs low-maintenance as well as being really easy to operate and adjust. It can be locked in a rigid position from the cab without the driver having to get out. The tiller teeth are perfectly arranged, reducing fuel consumption, and extremely robust, preventing premature wear.

15_0058_Leitwolf_Katalog_RZ_FIN7.indd 6-7





DISPLAY & JOYSTICK

The multi-functional PRINOTH joystick is designed for a comfortable hand position and allows the driver to operate all the main functions of the blade, tiller and winch with one hand.



AIR CONDITIONING

The driver's cab is fitted with an integrated roof window. An optional, fully-automatic air conditioning system ensures a pleasant driving environment.



STEERING LEVER CONTROL

The steering levers allow each track to be individually controlled for precise handling and comfortable steering.



COMFORTABLE DRIVER'S CAB

COMFORTABLE WORKPLACE

The central driving seat gives the driver an optimum overview. The cabin can be entered and exited from both sides, which keeps distances short. The cabin is fitted with an optional fully-automatic air conditioning system, which ensures a pleasant driving environment. Standard cab and window heating ensure a comfortable environment and unhindered visibility.

STANDARDIZED INSTRUMENTATION

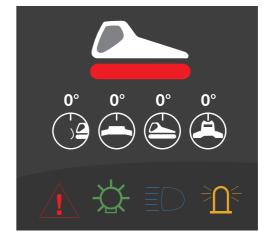
The standardized PRINOTH instrumentation has been implemented across the entire fleet of new-generation snow groomers, ensuring greater efficiency and optimal workflows. This means that drivers need no longer lose time familiarizing themselves with their vehicles.

ERGONOMIC CONTROL ELEMENTS

With the 8.4 inch color display, you have all the required information perfectly in sight. The primary vehicle functions can be controlled with one hand thanks to the multi-function joystick. The secondary vehicle functions can be operated via the direct-access keys, including function feedback. The central menu button can be used to navigate the information and configuration menu.

INNOVATIVE ONBOARD DIAGNOSTICS

The driver is alerted to fault messages by audible alarm signals and can easily find details in the fault log. Gas pedal characteristics, interval times, steering characteristic curves, and other properties can be stored individually for up to 6 drivers and accessed at any time.



Function feedback as well as failure diagnostics shown on the main display, detailed information in the service menu

15_0058_Leitwolf_Katalog_RZ_FIN7.indd 8-9





HYDRAULIC WINDING SYSTEM

The linearly-guided automatic winding system extends the life of the winch cable thanks to the precise way it works. The cable can be wound and rewound quickly and easily.

REAR VIEW CAMERA

The AUTOMATIC winch is fitted as standard with a heated rear view camera in order to give the driver the necessary overview of the area behind the vehicle. The picture from the camera is shown automatically in the information display when reversing and can be activated individually if required.

AUTOMATIC WINCH

OPTIMAL VEHICLE HANDLING WITH WINCH IMPROVED OVERALL PERFORMANCE

The AUTOMATIC winch is ideally suited to the vehicle, as the central position of the winch pivot point ensures neutral driving behavior. Even with lateral stresses above its lateral stability and offers various posand difficult terrain.

With a maximum pulling force of up to 44.1 kN/4.5 t, the winch can be operated in manual or automatic mode. The automatic mode operates up to the maximum pulling the side mirrors, the LEITWOLF maintains force, while the eco mode employs a limited traction force of up to 34.3 kN/3.5 t, sibilities for the preparation of steep slopes achieving a higher grooming speed and re- full attention to the slope surface. ducing fuel consumption.

CONCENTRATING ON THE SLOPE

The manual mode allows the driver to easily adjust the working speed using a potentiometer on the joystick. In all situations, the driver can override the automatic mode by activating a control on the joystick. The automatic mode allows the driver to devote his

THE AUTOMATIC WINCH AT A GLANCE:

» 4.5 t pulling force

- Automatic WINCONTROL pulling force control
- Choice of automatic, eco, or manual mode
- Cable length up to 1,200 m
- Cable diameter 11 mm
- Breaking load 150 kN

WINCH PULLING FORCE

Even at high grooming speeds, the pulling force does not have to be dialed back. With varying cable lengths of 850 m, 1,050 m and 1,200 m, you can adapt perfectly to different slope lengths. One particular advantage is the availability of the maximum pulling force regardless of the corresponding cable length on the drum.

15_0058_Leitwolf_Katalog_RZ_FIN7.indd 10-11





ACTIVE UNDERCARRIAGE

MAXIMUM GROOMING PERFORMANCE

With a width of 4.5 m the LEITWOLF has the the high track working surface improves climbing ability. With the LEITWOLF you can prepare larger areas in a shorter period of

15_0058_Leitwolf_Katalog_RZ_FIN7.indd 12-13

ACTIVE UNDERCARRIAGE

The track working surface can be increased widest track width in its class and achieves or reduced by lifting the undercarriage. Dethe best pushing performance. In addition, creasing the working surface improves maneuverability, while increasing it improves the vehicle's climbing ability and pushing performance, which is further enhanced by the vehicle's low center of gravity.

MORE POWERFUL ENGINE

The new generation of pumps from Bosch Rexroth works in combination with improved tubing to optimize efficiency in the drive train and therefore provides better power transmission. Thanks to higher oil flow volumes, the diesel engine can be used in the lower speed range without reducing working speeds. This reduces fuel consumption.

THE BENEFITS OF THE ACTIVE UNDERCARRIAGE

- Decreasing and increasing the track working surface by raising and lowering the undercarriage
- Optimized maneuverability
- Maximum climbing ability
- Improved pushing performance
- Perfect adaptation to the terrain

Raising and lowering the track working surface





BLADES & TRACKS

LEITWOLF X - PARK VERSION

LEITWOLF not only offers exceptional results in terms of slope preparation, but the LEITWOLF X can also be used to prepare and model parks, jumps, and courses. Thanks to an enhanced range of movement of its toothed blade and its impressive vehicle characteristics, it leaves a lasting impression in parks too.

GREAT MANEUVERABILITY IN THE PARK

With its high level of thrust, its large blade and extraordinary working width, extraordinary working width, the LEITWOLF X can move large volumes of snow in no time at all, giving it a considerable advantage over other vehicles, particularly when it comes to constructing parks and courses. Another major plus is the active undercarriage, which makes the LEITWOLF X an extremely maneuverable vehicle for its size.

PARK BLADE

As an alternative to the MASTER Blade, the LEITWOLF X can also be fitted with the PARK Blade. Thanks to a new blade tooth design, it leaves behind a perfect surface finish when the vehicle is in reverse operation. The two side cutters help the driver to shape obstacles with precision and create sharp edges.

TRANSPORT DEVICE ON THE PARK BLADE

The cutters can be removed very easily if they are not needed and can be stored in the transport device while the vehicle is in operation. Extra mounts for tying and transporting rails or crates give the park blade even more functionality.

MASTER BLADE

The wider blade provides greater thrust and ensures that slope edges are well-defined. The blade extends further forward than the tracks, making it far easier to work with in close proximity to obstacles. The angle of the blade teeth makes it easier to break up ice and snow and increases the efficiency of slope preparation.

STEEL TRACKS

If you are looking for climbing ability and grip, then PRINOTH tracks are the answer. Tracks are important because the performance potential of the LEITWOLF can only be fully exploited if they function perfectly. The tried-and-tested steel track improves the LEITWOLF's climbing ability and maneuverability, ensuring a long service life and minimal wear.

15_0058_Leitwolf_Katalog_RZ_FIN7.indd 14-15





LED IT SHINE

FRONT LIGHTING

» Search light	Halogen
» Turning indicators	Halogen
» Directional spotlights	LED
» High and low beams	LED
» Fog lights on the mirror holders	LED

REAR LIGHTING

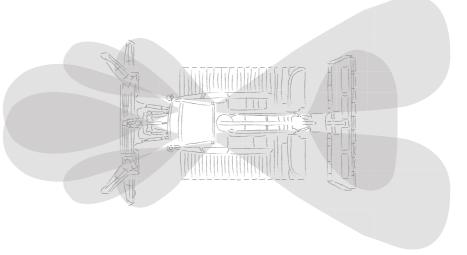
» Turning lights	Halogen
» Directional spotlights	LED
» Turn indicators	Halogen

PERFECT ILLUMINATION

The LED lighting concept has been elevated to a whole new level of efficiency in the LEITWOLF in order to provide even better illumination of the vehicle's surroundings. The front lighting covers a large distance and has uniform light distribution for the perfect overview,

COMING HOME - LEAVING HOME

The Coming Home – Leaving Home function lights your way to the vehicle and back from the vehicle, ensuring perfect visibility. When remotely unlocking/locking the vehicle, the side lights are activated automatically to enable the driver to safely approach or leave the vehicle.



The energy-saving LED technology provides optimum illumination

15_0058_Leitwolf_Katalog_RZ_FIN7.indd 16-17





FUNCTIONS

CAN BUS CONTROL SYSTEM

control devices in the vehicle for efficient any possible malfunctions and gives inis guaranteed.

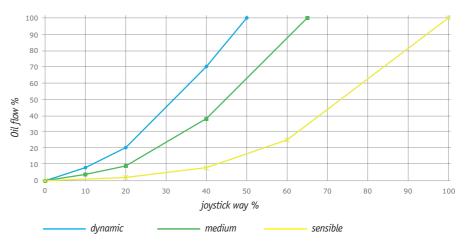
DETAILED DIAGNOSTICS ON THE DISPLAY SETTING THE DESIRED ENGINE SPEED

The CAN bus technology connects all the The information display tells the driver of

The Cruise Control function allows the driver to set the desired engine speed and control both and reliable fault diagnosis. Faults can be structions during the startup test. This speed and steering behavior using the steering resolved quickly and a seamless operation facilitates troubleshooting and provides a levers. If necessary, the default setting can be targeted solution for the fault in the sys- overruled at any time by using the foot pedal.

INDIVIDUALLY CUSTOMIZABLE BLADE CONTROL SETTINGS

The LEITWOLF enables the driver to influence both the movement speed and the starting/stopping behavior of the movements. This means the vehicle's behavior can be adjusted to suit the driver's preferences.



Various blade control settings allow the drivers to adapt the vehicle to perfectly suit their way of working.

15_0058_Leitwolf_Katalog_RZ_FIN7.indd 18-19





SNOW DEPTH MEASUREMENT

High-precision snow depth measurement and visualization. PRINOTH has partnered with Leica Geosystems to offer a satellite-based system that enables highly accurate snow depth measurement under the vehicle and the blade. This system uses a 3D model of the terrain without snow to provide the basis for accurately measuring snow depth.



RESOURCE MANAGEMENT

vehicle data. Highly efficient software uses accurate measuring methods and precise vehicle monitoring to show how productivity can be increased and costs cut.




MOUNTAIN CONSULTING

A consultancy program for the entire ski resort. MOUNTAIN CONSULTING is a consultancy program adapted to the individual needs of each ski resort that



INDIVIDUAL OPERATOR TRAININ

training. Following a requirement analysis, individual driver training is used to optimize the driver's operation method. Customized, in-depth training delivers lasting improvements.



SNOW HOW & SERVICE

ANALYSIS AND CONSULTING CONCEPT

PRINOTH provides you with the most up-todate snow groomers which have been tried also provide you with the knowledge necessary to improve performance and reduce operating costs. For this we have developed SNOW HOW by PRINOTH.

OPTIMIZATION OF WORK PROCEDURES

SNOW HOW is a combination of innovative technology and targeted consultation and of experience of our experts. Optimizing work procedures is a key element of this program. SNOW HOW consists of four building blocks that can be used in combination or alone to achieve lasting improvements.

PRODUCTIVITY & QUALITY

SNOW HOW guarantees higher productivity and better slope quality at lower costs for and tested worldwide. But that's not all. We training measures based on the many years operators of ski resorts. PRINOTH is laying the foundations for innovative snow groomers with high performance and efficiency in combination with low consumption and sustainable environmental protection.

MAINTENANCE MADE EASY

When developing the LEITWOLF, we paid particular attention to ensuring easy access to the service components in order to make maintenance as simple as possible. Thanks to this approach, the vehicle is easy to maintain despite its technological complexity and innovative engine technology.

MAINTENANCE AND CHECK-UP

The preconditions for cost-optimized snow grooming is proper maintenance and rapid vehicle repair. Cut your operating costs through early fault diagnosis and thereby increase the lifespan and reliability of your snow groomer. We offer quick and reliable service to ensure that your vehicles are 100% ready for use during the winter season.

15_0058_Leitwolf_Katalog_RZ_FIN7.indd 20-21

LEITWOLF - TECHNICAL DATA

DIMENSIONS AND WEIGHT

Overall vehicle length	6 650
Overall vehicle length	6,650 mm
Overall vehicle length with attachments	9,195 mm
Overall height (without winch)	3,130 mm
Working width	4,500 mm
Front blade with side wings open	5,950 mm
Front blade with side wings closed	5,050 mm
Tiller without hydraulic side wings	5,320 mm
Tiller with hydraulic side wings	6,520 mm
Weight with aluminum track, blade and tiller	11,734 kg
Weight with aluminum track, blade, tiller and winch	13,985 kg

PERFORMANCE

Maximum speed 22.5 km/h Turning radius 0 (on its own axis) Climbing ability up to 100% (depending on snow conditions) Active undercarriage independent front and rear height adjustability

ENGINE

Model	Mercedes OM 471 LA
Turbo diesel common rail	system and charge air
cooling, fully-electronic e	ngine management
Power output (ECE) 390 k	W/523 bhp @ 1,800 rpm
Torque	2,460 Nm @ 1,300 rpm
Displacement	12,800 cm ³
Layout	6 cylinders in line
Exhaust emission standard	Stage IV/Tier 4 final
Emission regulation type	SCR, EGR
Fuel tank capacity	260 l
Ad Blue tank capacity	40 l
Integrated engine braking	

ELECTRICAL SYSTEM

24 VDC
2x 12 V - 180 Ah
1000 A (EN)
150 A

DRIVE

•••••	• • • • • • • • • • • • • • • • • • • •
Drive pumps	175 cm
Drive motor	125 cm

.....

ILLUMINATION

- 4 LED working lights at the front
- 2 high/low beam lights
- 2 LED rear working lights
- 2 lateral halogen working lights
- 2 LED fog lights on mirror rails
- 2 direction and positioning lights
- 2 turning lights
- 1 searching light

AUTOMATIC WINCH

Maximum winch pulling force 44.1 kN/4.5 t WINCONTROL auto/eco/manual mode Constant pulling force across all cable lengths Full pulling force (on vehicle longitudinal axis) Continuous pulling force reduction to the side Winch pivot point adapted to center of gravity machine center for neutral driving behaviour Maximum cable length Cable diameter 11 mm Cable breaking strain 150 kN

FRONT BLADE

MASTER blade 12-way front blade with quick-change system

Individually customizable blade control settings

POWER tiller with quick-change system and hydraulic side wings

CABIN

Operator seat

1 full passenger seat	
Storage box or	
optional second passenger seat	
8.4 inch color display	
with USB interface	
PRINOTH multifunctional joystick	
Steering lever control	
Electrically heated front, side and rear windows	
Exterior mirror electrically adjustable and heated	
Heated front wipers	
MP3 player, USB connection (MP3,	
WMA), Bluetooth	
Hands-free kit for mobile phone	
AUX input, DAB, DAB+, DMB, RDS	
Radio equipment-ready	
Hands-free kit for mobile phone	
Automatic heating control	

Electro-hydraulically tiltable cabin

ROPS certified according to EN15059

Recaro seat as central seat

STANDARD FUNCTIONS

Parallel movement of the tiller Hydraulic track tensioning Adjustable tiller pressure Cruise control On-board diagnostics Stored personalized driver settings Reverse operation alarm Automatic heating control Engine preheating Loading platform (in standard vehicle) Central locking system


PARK FUNCTIONS - LEITWOLF X

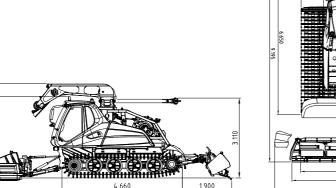
Inclinometer Tape measurement tool Improved range of motion of tiller and blade for park application

Optional: Park blade from BISON X

OPTIONS

Auxiliary alarm Front hydraulics RESOURCE MANAGEMENT SNOW DEPTH MEASUREMENT







15_0058_Leitwolf_Katalog_RZ_FIN7.indd 22-23



www.prinoth.com

PRINOTH AG Brennerstraße 34 39049 Sterzing (BZ) ITALY Tel. +39 0472 72 26 22 Fax +39 0472 72 26 18 prinoth@prinoth.com

PRINOTH S.A.S. 5, Rue Galilée Alpespace B.P. 62 73802 Montmelian, Cedex FRANCE Tel. +33 479 84 76 76 Fax +33 479 84 76 77 prinoth.france@prinoth.com PRINOTH AG Gemmistrasse 45 3970 Salgesch SWITZERLAND Tel. +41 27 456 26 56 Fax +41 27 456 47 00 info@prinoth.ch

PRINOTH Ltd 1001, J.-A. Bombardier Street Granby Qc J2J 1E9 CANADA Tel. +1 450 776 3663 Fax +1 450 776 3685 prinoth.canada@prinoth.com PRINOTH GmbH Michael-Seeber-Straße 1 6410 Telfs AUSTRIA Tel. +43 526 262 121 Fax +43 526 262 123 160 prinoth.austria@prinoth.com

PRINOTH LLC 2746 Seeber Drive Bldg B Grand Junction, CO 81506 USA Tel. +1 970 242 7150 Fax +1 970 241 6722 prinoth.us@prinoth.com PRINOTH sp. Z o.o Ul. Zdrojowa 49 33-300 Nowy Sacz POLAND Tel. +48 519 539 001

prinoth@polska@prinoth.com

PRINOTH AB Hantverksvägen 1A 78064 Lima SWEDEN Tel. +46 280 266 10

info@prinoth.se